



SafePath™ DH400 FRM-AI Combination High Mount Presence Sensor

ENGINEERED FOR MOTION



Product Name SafePath™ DH400

Featuring FRM-AI technology with Maximum Pattern Infrared™ (MPI™)

Contact Information

MS SEDCO 8701 Castle Park Drive Indianapolis, IN 46256 Phone: (317) 842-2545 www.mssedco.com

Product Description

BASIC USE

The SafePath™ DH400 is a high mount active infrared presence sensor designed to provide both activation and safety protection for automatic sliding and folding doors.

The DH400 is based on the most reliable active infrared (AI) technology available—Floor Reflection Method (FRM).

Floor Reflection MethodTM (FRMTM) sensors with Maximum Pattern InfraredTM (MPITM) provide better safety than other infrared sensors.

With FRM-AI, up to 60 individual detection zones are precisely reflected off of the floor in a rectangular pattern meeting and exceeding ANSI A156.10 guidelines.

The DH400 provides detection as far as 13.1 feet (4.0m) from the door while simultaneously providing a dense zone of presence detection at the threshold of the door. With a sensing area of up to 60 separate detection zones, the DH400 provides the highest density pattern available.

The DH400 is designed for easy field installation and adjustment. The pattern width and depth are both mechanically adjustable. In addition, the depth can be altered electronically from 5 to 2 rows. All adjustments are available without the use of proprietary set-up devices.

Technical Data

- Floor Reflection Method Active Infrared Technology (FRM-AI)
- One Sensor Provides Complete Presence Detection
- Up To 60 Detection Zones
- 4 Presence Timer Settings
- Mounts Up To 13.1' (4.0m)
- Electronic Depth Adjustment From 5 to 2 Rows
- Separate Dip Switch Width Adjustment for Right and Left allowing maximum customization of pattern
- Quick-Connect Wiring Harness Included
- Four Frequency Settings
- 12V to 24V AC or DC Operation
- Form C Dry Relay Contact N.O., COM, N.C.
- Rain Cover Available (DHRC)

SafePath Maximum Pattern Infrared (MPITM) sensors use more beams than other manufacturers—and provide a level of safety not found in other standalone infrared sensors.

SPECIFICATIONS

Model

DH400

Detection Method

Floor Reflection Method Active Infrared (FRM-AI)

Max. Installation Height

13.1 ft. (4.0m)

Sensitivity Adjustment

Variable (via potentiometer)

Detection Area Adjustment

Pattern Width:

Up to 12 rows (6 left, 6 right) Pattern Depth:

5 to 2 Rows + Independent Tilt Settings:

Detection Beams:

Up to 60 Beams

Power Requirements

12V to 24V AC or DC ± 10%

Power Consumption

AC24V-2.5VA, AC12V-2.5VA DC24V-65mA, DC12V-140mA

Output Contact

Form C Relay, DC50V 0.1A Resistor

Load

Output Holding Time

Approx. 0.5 Seconds

Presence Timer

2, 30, 60 sec. & infinity

Operation Indication

Red LED = Detecting Green LED = Standby Green Blinking LED - Doorway Learning (when dip switch Y 8 is ON) Orange LED= Detection row "ROW 1 ("ROW 2" when "Doorway Learn" is turned ON) is detecting door movement

Orange Blinking LED = Indicates a change of dip switch settings or sensitivity volume Green/Red Blinking LED = Internal

Green/Red Blinking LED = Internal Sensor Error

Enclosure Rating

IP54 (IEC60529)

SafePath™ DH400

FRM-AI Combination High Mount Presence Sensor





ENGINEERED FOR MOTION

Temperature Range

-4°F to 140°F (-20°C to 60°C)

Weight

Approx. 0.64 lbs. (0.29 kg)

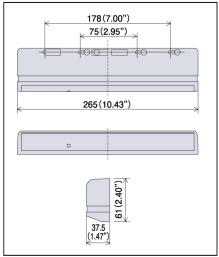
Cover Color

Black, Silver

Accessories

Cable: 8.2 ft. (2.5m)

DIMENSIONS



APPLICABLE STANDARDS

American National Standards Institute (ANSI) - Building Hardware Manufacturers Association (BHMA) -ANSI/BHMA A156.10. Enclosure Rating IP54

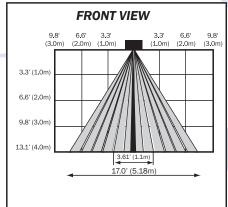
APPROVALS CE

Installation

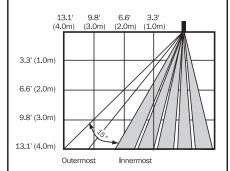
SETUP AND ADJUSTMENT

The DH400 installs easily. Simple amp connectors make wiring fast. Pattern width is selected by dip switch, mounting and mechanical adjustment. The indicator LED is clearly visible with the cover on. Two 8 position dip switches allow the installer to adjust presence timers, pattern depth, frequency, monitoring modes.

COVERAGE PATTERN

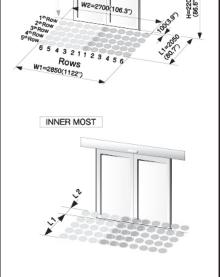


SIDE VIEW (MAX.)



OUTER MOST

Just under the



(These detection patterns are approximate and will vary slightly. Walk-test the unit to assure the pattern desired.)

Availability & Cost

AVAILABILITY

Available internationally from manufacturer's authorized distributors; contact MS SEDCO for the location of nearest distributor.

COST

Cost information on MS SEDCO products is available from the manufacturer's authorized distributors.

Warranty

A three year warranty is available from the manufacturer covering defects in materials and workmanship. Contact MS SEDCO for details.

Maintenance

MS SEDCO recommends that all maintenance and adjustments be performed by an AAADM Certified Technician.

Technical Services

MS SEDCO's staff of factory trained sales and service personnel offer design assistance and technical support. Local distributors are also available to assist in selecting appropriate devices for specific uses and to provide onsite installation.

012015